Soring to Summer School Success

Assessment



For Students Completing 2nd - 12th Grade in Spring 2022

Summer School Surveys: Quick Start Guide

For Students Completing 2nd - 12th Grade in Spring 2022

We highly recommend that you utilize the Grouping Matrix to score student responses, understand which level of Summer School instruction to use, and track progress.

Assessments included in this packet:

Two parallel, equally difficult versions of the Summer School Survey:

PRE Pre-Assessment (PRE)

School instruction is needed

- Obtain baseline data prior to

Summer School instruction

Use to:


- POST Post-Assessment (POST) Use to: - Determine which level of Summer
 - Determine growth made after Summer School instruction is completed

Click here for free access to the Grouping Matrix. >>>>


Click here to watch a quick tutorial video on the Summer School Assessments.

Below are the materials you will need. Paper and digital options are available.

TEACHER RECORDING FORMS (Choose one of these two options):

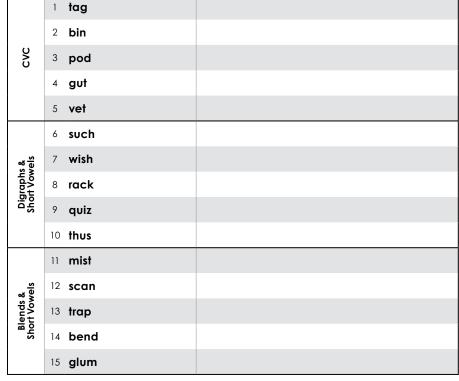


STUDENT PAGES (PROMPTS) (Choose one of these two options):

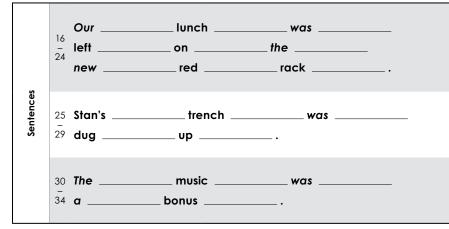


		2 ^m –12 ^m Grade Summer Schoo
Student	Grade	Pre-Assessmen
Examiner	Date	Teacher Recording Form

Misread: Record Exact Responses



Set 1 Words Read Correctly: /20



Set 2 Words Read Correctly: /14

	35 dis-tract	
ords	36 mis-match	
oic We	37 in-vest-ment	
Multisyllabic Words	38 ban-jo	
Mult	39 pro-tect	
	40 mo-men-tum	
Set 3	Words Read Correctly:	/6
Total \	Words Read Correctly:	/40

Quick Start Directions:

- 1. Place the Student Page or **ePanel** screen in front of the student.
- 2. Have a hard copy of the Teacher Recording Form or Live Assess ready to record responses.
- 3. Remind the student that this is not timed and to read with accuracy, not speed.
- 4. Point to the first word and ask the student to read each row from left to right as you record responses:
 - a. If using a paper Teacher Recording Form: Write the student's incorrect responses in the column all the way to the right, then use **Live Assess** to enter student responses into the **Grouping Matrix**.
 - b. If entering directly into Live Assess: Enter incorrect responses only.
 If student self-corrects, record incorrect response then click on the target word which will turn red indicating a self-correction.
 Do not delete incorrect answers after a self-correct.
- 5. To determine the level of Summer School instruction, go to the Instructional Recommendations Report on the **Grouping Matrix** and use the filter "Summer School Pre" to generate refined reports.

Observations Check the appropriate boxes
 Reads sound-by-sound, then blends words
O Possible b/d or b/p reversal
○ Quick to guess
) Slow

Words and Sentences to Read

Set 1

tag	bin	pod	gut	vet
such	wish	rack	quiz	thus
mist	scan	trap	bend	glum

Set 2

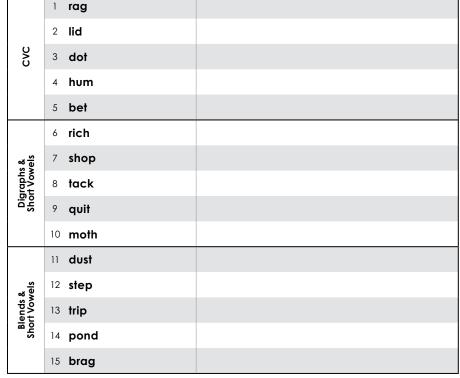
- 1. Our lunch was left on the new red rack.
- 2. Stan's trench was dug up.
- 3. The music was a bonus.

Set 3

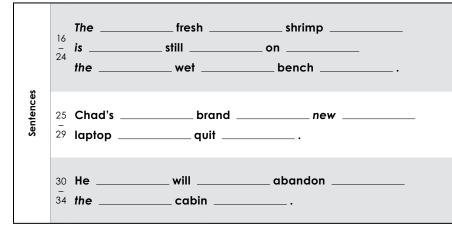
distract	mismatch	investment
banjo	protect	momentum

		2 ^{ma} –12 ^m Grade Sumn
Student	Grade	Post-Asses
		1031-43363
Examiner	Date	Teacher Record

Misread: Record Exact Responses



Set 1 Words Read Correctly: /20





-		
	35 fan-tas-tic	
ords	36 doc-u-ment	
oic W	37 at-tach	
Multisyllabic Words	38 pro-long	
Mult	39 re-sult	
	40 vol-ca-no	
Set 3 \	Words Read Correctly:	/6
Total \	Words Read Correctly:	/40

Quick Start Directions:

- 1. Place the Student Page or ePanel screen in front of the student.
- 2. Have a hard copy of the Teacher Recording Form or Live Assess ready to record responses.
- 3. Remind the student that this is not timed and to read with accuracy, not speed.
- 4. Point to the first word and ask the student to read each row from left to right as you record responses:
 - a. If using a paper Teacher Recording Form: Write the student's incorrect responses in the column all the way to the right, and then use Live Assess to enter student responses into the Grouping Matrix.
 - b. If entering directly into Live Assess: Enter incorrect responses only. If student self-corrects, record incorrect response, and then click on the target word, which will turn red, indicating a self-correction. Do not delete incorrect answers after a self-correct.
- 5. To determine growth after Summer School instruction has been completed, go to the Grouping Matrix and use the Group Progress report. Change the "Phase of Year" to Summer. Individual Student Progress reports can also be generated.

Observations Check the appropriate boxes
 Reads sound-by-sound, then blends words
Possible b/d or b/p reversal
○ Quick to guess
⊖ Slow

Words and Sentences to Read

Set 1

rag	lid	dot	hum	bet
rich	shop	tack	quit	moth
dust	step	trip	pond	brag

Set 2

- 1. The fresh shrimp is still on the wet bench.
- 2. Chad's brand new laptop quit.
- 3. He will abandon the cabin.

Set 3

fantastic	document	attach
prolong	result	volcano