SORing to Summer School Success

Assessment



For Students Completing
First Grade in Spring
2022

Summer School Surveys: Quick Start Guide

For Students Completing First Grade in Spring 2022

We highly recommend that you utilize the Grouping Matrix to score student responses, understand which level of Summer School instruction to use, and track progress.

Assessments included in this packet:

Two parallel, equally difficult versions of the Summer School Survey:



Pre-Assessment (PRE)

- Determine which level of Summer School instruction is needed
- Obtain baseline data prior to Summer School instruction



POST Post-Assessment (POST)


- Determine growth made after Summer School instruction is completed

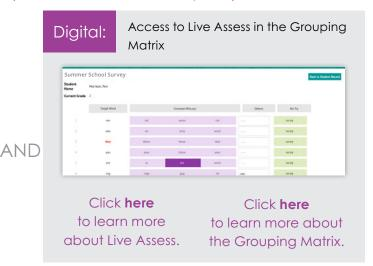
Click here for free access to the Grouping Matrix. >>>>

Click here to watch a quick tutorial video on the Summer School Assessments.

Below are the materials you will need. Paper and digital options are available.


TEACHER RECORDING FORMS (Choose one of these two options):

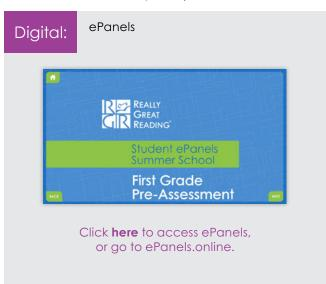




STUDENT PAGES (PROMPTS) (Choose one of these two options):

OR





Student	Grade

_ Date _

			Read Automatically	Read Correctly with Effort	Misread, then Self-Corrected	Misread: Record Exact Responses
	1	рор				
	2	yet				
CVC	3	cub				
	4	tax				
	5	sip				
	6	shut				
hs	7	pick				
Digraphs	8	path				
ā	9	chat				
	10	hush				
	11	trot				
s	12	fled				
Blends	13	last				
	14	sent				
	15	drip				
Set 1 V	Nor	ds Read Corre	ctly		/15	

Set 1 Words Read Correctly: /15

Examiner_

	16 - 21		she AES my AES glass AES	- _ ?
Sentences	_	the AES	snuck (AES) frog (AES) the (AES)	_
	29 - 34	subtract AES _	can AES and AES , too AES	

Set 2 Words Read Correctly: /19

b s	35	lap-top	
2 Closed Syllables	36	back-pack	
\$ 20	37	den-tist	
ъ <u>- ө</u>	38	pro-gram	
Closed & Open 2-Syllable	39	mu-sic	
2%0	40	mo-ment	

Set 3 Words Read Correctly: /6

Total Words Read Correctly: /40

Quick Start Directions:

- 1. Place the Student Page or **ePanel** screen in front of the student.
- 2. Have a hard copy of the Teacher Recording Form or Live Assess ready to record responses.
- 3. Remind the student that this is not timed and to read with accuracy, not speed.
- 4. Point to the first word and ask the student to read each row from left to right as you record responses:
 - a. If using a paper Teacher Recording Form: Write the student's incorrect responses in the column all the way to the right, and then use Live Assess to enter student responses into the Grouping Matrix.
 - b. If entering directly into Live Assess: Enter incorrect responses only. If student selfcorrects, record incorrect response, and then click on the target word, which will turn red, indicating a self-correction. Do not delete incorrect answers after a self-correct.
- 5. To determine the level of Summer School instruction, go to the Instructional Recommendations Report on the **Grouping** Matrix and use the filter "Summer School Pre" to generate refined reports.

Marking Key

- A = Read correctly
- E = Read correctly with effort
- (S) = Misread, then self-corrected

Observations

Check the appropriate boxes

- Reads sound-by-sound, then blends words
- O Possible b/d or b/p reversal
- O Quick to guess
- Slow

Words and Sentences to Read

Set 1

pop	yet	cub	tax	sip
shut	pick	path	chat	hush
trot	fled	last	sent	drip

Set 2

- 1. Did she crack my new glass?
- 2. Zack snuck the frog from the shop.
- 3. Robots can subtract and add, too.

Set 3

laptop	backpack	dentist
program	music	moment

Student	Grade

Examiner			Date
	cally	then	

			Read Automatically	Read Correctly with Effort	Misread, then Self-Corrected	Misread: Record Exact Responses
	1	sob				
	2	leg				
CVC	3	run				
	4	bit				
	5	wax				
	6	chess				
hs	7	duck				
Digraphs	8	hush				
ō	9	shed				
	10	bath				
	11	grid				
s	12	stem				
Blends	13	clam				
	14	flop				
	15	bump				
Sat 1 \	A/	de Paad Corra	_41		/15	

Set 1 Words Read Correctly: /15

	16 - 21	A & E S bug & E S was & E S on & E S its & E S raft & E S	
Sentences	22 - 28	$\begin{array}{cccccccccccccccccccccccccccccccccccc$	
	29 - 34	My AES laptop AES the AES the AES black AES	

Set 2 Words Read Correctly: /19

	_		, .	•	
p s	35	on-set			
2 Closed Syllables	36	con-tact			
\$ 20	37	cat-nip			
გ <u>ლ</u>	38	o-pen			
Closed & Open 2-Syllable	39	pro-tect			
2%0	40	re-fresh			

Set 3 Words Read Correctly: /6

Total Words Read Correctly: /40

Quick Start Directions:

- 1. Place the Student Page or **ePanel** screen in front of the student.
- 2. Have a hard copy of the Teacher Recording Form or Live Assess ready to record responses.
- 3. Remind the student that this is not timed and to read with accuracy, not speed.
- 4. Point to the first word and ask the student to read each row from left to right as you record responses:
 - a. If using a paper Teacher Recording Form: Write the student's incorrect responses in the column all the way to the right, and then use Live Assess to enter student responses into the Grouping Matrix.
 - b. If entering directly into Live Assess: Enter incorrect responses only. If student selfcorrects, record incorrect response, and then click on the target word, which will turn red, indicating a self-correction. Do not delete incorrect answers after a self-correct.
- 5. To determine growth after Summer School instruction has been completed, go to the **Grouping Matrix** and use the Group Progress report. Change the "Phase of Year" to **Summer**. Individual Student Progress reports can also be generated.

м	ar	kir	na	Kev

- (A) = Read correctly
- E = Read correctly with effort
- (S) = Misread, then self-corrected

Observations

Check the appropriate boxes

- Reads sound-by-sound, then blends words
- O Possible b/d or b/p reversal
- Quick to guess
- O Slow

Words and Sentences to Read

Set 1

sob	leg	run	bit	wax
chess	duck	hush	shed	bath
grid	stem	clam	flop	bump

Set 2

- 1. A bug was on its raft.
- 2. Did this moth nap at dusk?
- 3. My laptop is in the black backpack.

Set 3

onset	contact	catnip
open	protect	refresh